



Steel Reinforcement Institute of Australia



Guide to Historical Reinforcement In Australia

Scott Munter, Executive Director, SRIA

BE FIEAust CPEng NER APEC Engineer IntPE(Aus)

Co-author: Eric Lume, National Engineer, SRIA

BE (Civil), MIE Aust.

The Importance of Historical Reinforcement Information

- History shows the average life of a reinforced concrete structure or building will typically exceed the design life by a considerable period
- Australia's first reinforced concrete (RC) structure still in service today 124 years later



Johnstons Creek Sewer Aqueduct Annandale, Sydney (1896) 2018



The Importance of Historical Reinforcement Information

- The need to maintain heritage buildings and re-purpose existing building stock (and infrastructure) will increase in future generations
- Replacing existing RC building stock prematurely is not sustainable
- We are now in a period of generational change over and digital transition and at great risk of losing the past <u>printed form</u> of key technical design knowledge

State Library of Victoria (ca. 1913) Largest dome in the world when completed



Slender existing building stock, George St Sydney



Development of Reinforcement

Australia has seen times of significant change in material properties over the years

Bar Type	Introduction (year)	Yield Stress (MPa)
Plain round	1895	200
Square twisted	1957	410
Intermediate grade deformed	1960	275
Hard grade deformed	1960	345
Twisted deformed (CW.60)	1963	410
Hot-rolled deformed (410Y)	1983	410
Hot-rolled deformed (400Y)	1988	400
Hot-rolled deformed (500N)	2000	500
Mesh Type		
Plain mesh	1914	450
Deformed mesh	1995	500

Most common question at SRIA concerns past properties and interpretation of imperial sized reinforcing bars & fabric.



New Guide follows Key Developments


Preserving the past engineering printed knowledge for future designers


- 1855 to 1895 Patented systems
 The Early years development of reinforced concrete
- ➡ 1895 to 1920 Limited texts

Reinforced concrete adopted in Australia B.H.P. produces merchant bar, 1915

- 1920 to 1957 Proprietary 'printed' information begins
 A.R.C. manufactures fabric (mesh) in Australia
- 1957 to 1963 (Research begins)
 Square twisted bar introduced
- 1963 to 1983 (Electronics discovered)
 CW.60 bar introduced, 1970s metrification
- 1983 to 2001 Digital transition
 QST steel and micro alloy manufactured
- 2001 to 2018 Computer revolution
 D500N bar introduced







The Early Years

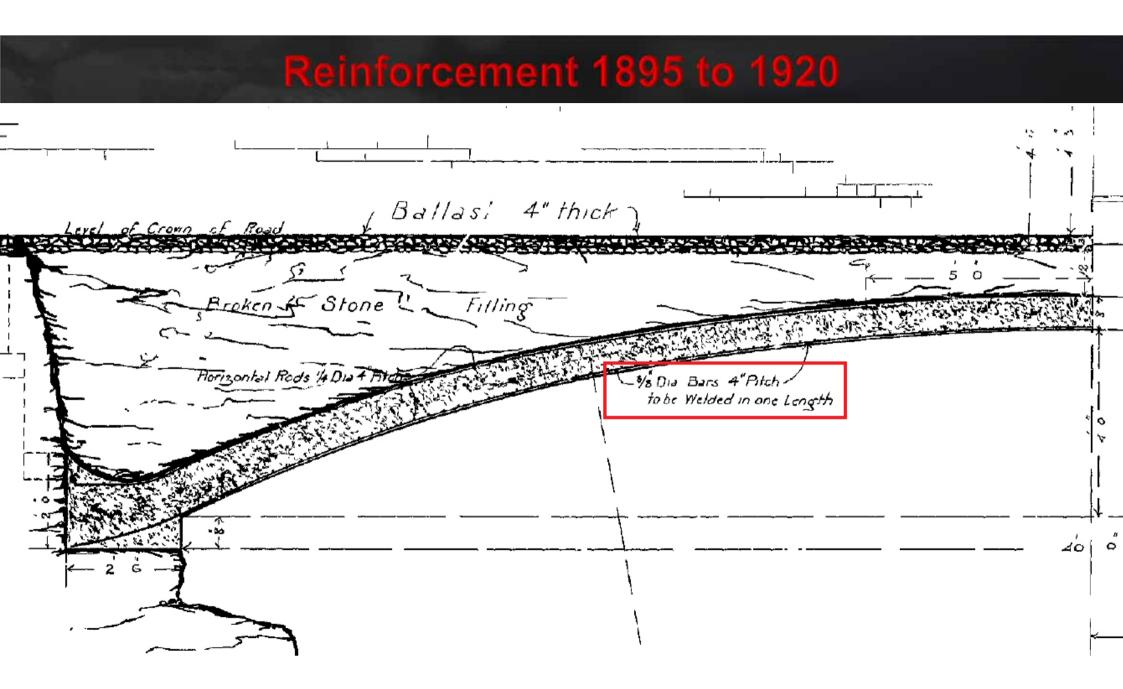
In 1867, Joseph Monier took out patents in many European and overseas countries

- Monier knew little about reinforced concrete
- Gustav Wayss acquires patents in Germany and Austria
- He further develops the Monier System
- Pioneers scientific calculations in reinforced concrete
- Frank Gummow takes out patent in Australia on behalf of Wayss
- Carter, Gummow & Co. builds first reinforced concrete structure
- Gummow's design Engineer is William Baltzer



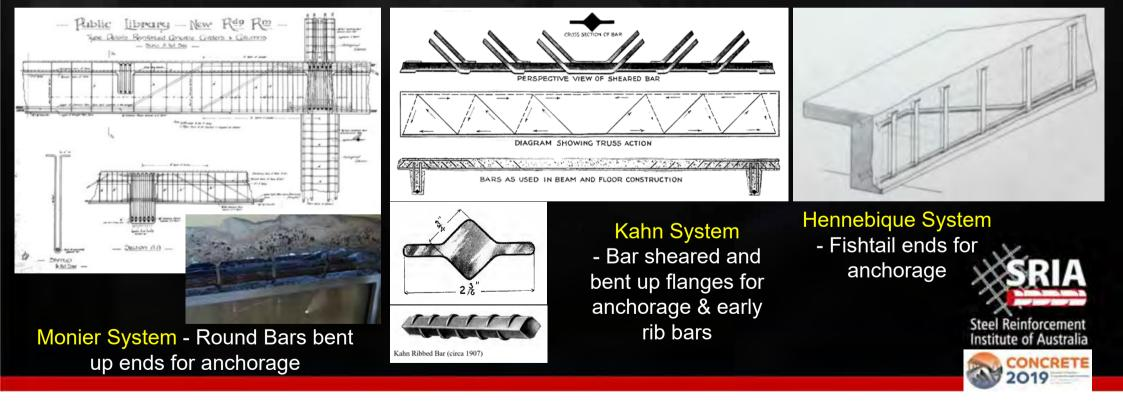
Johnstons Creek Aqueduct, Sydney, 1895





- Much of the reinforcement in the early years, and in particular from 1911, was imported into Australia from the British Reinforced Concrete Engineering Company Limited (B.R.C.)
- Early reinforcement systems (generally Grade 200) were all patented by the inventors
- Common systems used in Australia included the Monier, Kahn and Hennebique Systems





Overseas Systems adopted in Australia included:

- Monier System predominant Australian system
- Kahn System USA
- Hennebique System
- Coignet System
- Ransome System USA
- Thacher Bars
- Johnson (or corrugated) Bars
 Indented Steel Bar Reinforcement Co. of London
- Habrich System (or Thomas and Steinhoff System)
- Hollow Tile or Innis-Bell system
- Expanded Steel System. Triangle Mesh Concrete Reinforcement

Early systems (generally 30,000 psi/207 MPa yield stress) patented by the inventors

Challenge was how to anchor bars in concrete to more fully utilise the tensile capacity of the bars



CONCRETE

Most design was undertaken by agents for the systems in Australia. They had access to the proprietary testing information to ensure quality/system performance.



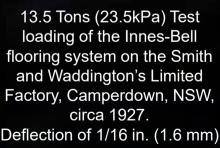
Failure of two Kahn reinforced beams Load: Pig iron 101100 lbs. Weight of floor slab 9300 lbs.

Total weight on beams 110400 lbs. Beam failed in center pulling four bars of steel in two.



35 Tons Load testing of completed reinforced concrete floor of the **Sniders and Abrahams** warehouse, Melbourne, 1909 Deflection 3/16 in.











82 Tons Plate Test for Melbourne Harbour Trust

Arches were gradually replaced by beam and pier construction

Hindmarsh Railway Bridge, Victor Harbor, South Australia, 1907



Geelong Sewage Aqueduct, 1914

McIsaac's Bridge, Mitchell Shire, Victoria, 1907



Test of Darraweit Guim Bridge, Macedon Ranges, Victoria, 1914





All Images Uni of Melbourne Archives



The first Building Floors were unreinforced arches

Essentially for fire proofing



Image Miles Lewis

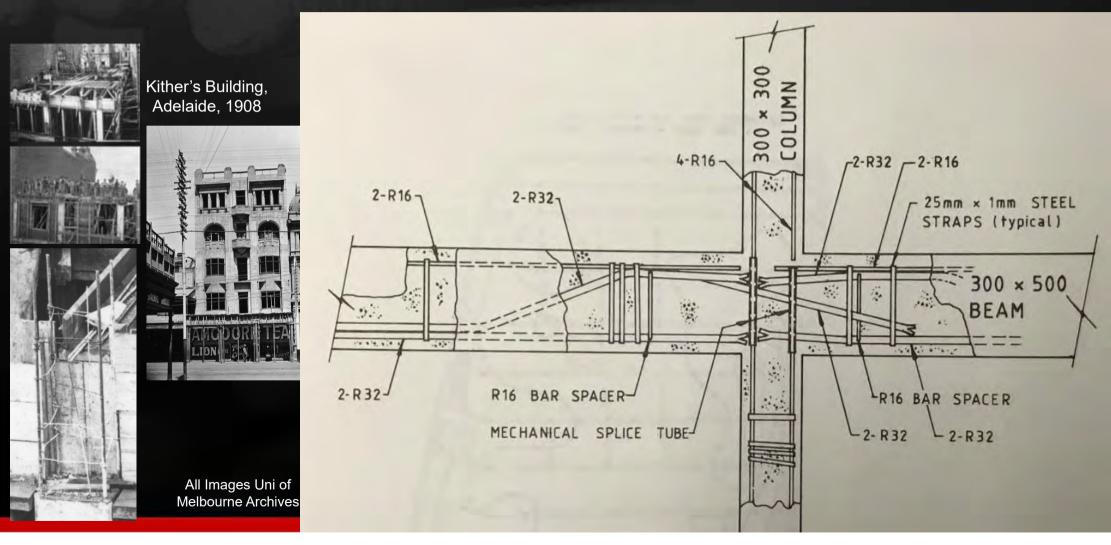
Traegerwellblech or bearing corrugated iron plate system (photograph Miles Lewis)



Verandah of the Sydney Hospital, Macquarie Street, circa 1881



Use in Buildings in Australia – commenced from 1905 in Melbourne



Development of Reinforced Concrete

Steel Reinforcement Materials

From first use in 1895 most steel reinforcement would be mild steel.

- Some wrought iron may have been used as reinforcement up until approximately 1910.
- The Lion Rolling Mills earliest Australian Rolling Mill 1900s (possibly commencing late 1800s).

TELEPHONE 1596, CENTRAL CANES STEELMILL MELBOURNE	TEL. 1596, CENTRAL. CARLEGRANS : STEELMILL, MELBOURNI
The Lior	South Melbourne, Victoria. GOVERNMENT CONTRACTORS.
Anne LAGA Dolling Mills Proprietary Leaded. SOUTH MELBOURNE, VICTORIA. Manufacturers of ED STEEL AND IRON. GOVERNMENT CONTRACTORS LTTP 672.3	We roll only a special quality of high-class mild steel, and a high-class wrought iron from selected scrap. Clients ordering iron are requested to state the purpose for which it is required. We manufacture a great variety of Sections in both steel and iron, including Angles Rounds Tees Squares Flats Channels and a large number of other Sections. Special Sections for the Harvester Trade, Round and other Sections for Reinforced Concrete Rolls cut for any Section if ordered in
LIF	Kolls cut for any Se sufficient of We stock Steel Billets of

The Lion Rolling Mills Catalogue,	
South Melbourne, circa 1904	

		Settle	ement	Convict Period			Gold Boom		m (Consolidation		
	1820s	1830s	18405	1850s	18605	1870s	18805	1890s	1900s	1910s	19205	
Cast iron												
Wrought iron	Rolled angles	Rolled tees		Rolled I beams				Eiffel Tower				
Mild Steel					First made		Forth Bridge					
Corrugated iron		Patent- ed	Galvan- ised									



Plain round circa, 1908 (Grade 200)



Development of Reinforced Concrete

Concrete Materials

- Generally hand mixed up until about 1910
- Typically 1:2:4 mix of cement, sand and aggregate (14 MPa)
- First readymixed concrete plant was in 1939, Sydney

Concrete mixer, c.1910



Construction of Wannon Bridge, Ararat, Victoria, 1917



Hand-mixing concrete in Clarence Street, Sydney, 1924





- An Australian company known as the Australian Reinforced Concrete Engineering Company Proprietary Limited (A.R.C.) was established in 1919. In the early months of 1920, fabric (today know as mesh) was being manufactured at their plant in Sunshine, Melbourne.
- A.R.C. opened a manufacturing factory in NSW in 1928 when the first Port Kembla blast furnace was commissioned by Australian Iron and Steel Limited.
- Early prosperity was driven by supplying rolled mesh product for roads, railways, harbour works, water supplies and sewerage.
- ➡ Along with private sector demand, production reached a peak of 7,034 tons in 1929.

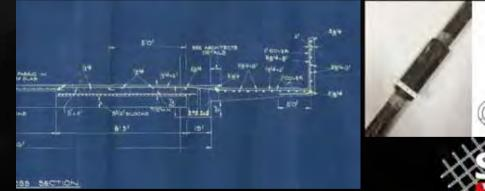


- The importation of bar product was extremely large in 1949 & 1950, principally from the UK in the form of <u>hot-rolled round or square merchant bars.</u>
- Imports meet demand after the Second World War
- In Australia.....
- The tensile breaking strength for plain bar was 28 to 33 Tons/sq inch (433 MPa to 509 MPa)
- Minimum yield strengths of 55,000 psi (380 MPa) for cold drawn wire and fabric products and from 1958 had a working stress of 30,000 psi and yield strength of 70,000 psi (450 MPa).



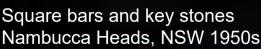


Plain round fabric, 1929 (Grade 380)



1935 Couplers

Plain round bar blueprint



Example of round reinforcement (Monier System) Construction of Sydney City subway system, 1920s



Railway bridge over Eddy Avenue on 24 March, 1925 (Australian Railway Historical Society image 517458)



Concrete placement' 2 April, 1925 (Australian Railway Historical Society image 517470) Note: John Job Crew Bradfield CMG on left side of image inspecting the works.



Institute of Australia

A.R.C. introduce square twisted bars in 1957

- Cold-worked square-twisted bars had a yield strength of 60,000 psi (414 MPa) usually taken as Grade 410.
- 1958 saw the introduction of the following Grades of plain and deformed bars:
 - Mild (30,000 psi/Grade 207)
 - Structural (33,500 psi/Grade 231)
 - Intermediate (40,000 psi/Grade 276); and
 - Hard (50,000 psi/Grade 345) may be difficult to distinguish, so testing is recommended



Square twisted, 1957 (Grade 410)



Twin twisted bars



Hard Grade bars, 1970



Example of Square Twisted bar – Sydney Opera House, 1960s



September 21, 1963 (image: Daily Telegraph)



Main Hall, January 1961 (image: NAA Series A1200, L37184)

- In 1963, BHP introduced a hot rolled structural Grade 230 MPa deformed bar (known as DB Bars), yield strength of 33,500 psi (228 MPa) to A.S. A92 (& A97 for deformations)
- A.S. A83 Cold working of this deformed bar by twisting yield strength of approximately 62,000 psi (427 MPa)
- Referred to as CW.60 bars (cold worked bars having design yield strength of 60,000 psi (414 MPa) and post metrification (from 1973) as 410C or sometimes designated CW.410
- Welded <u>fabric</u> continued to be manufactured from <u>cold drawn</u> high yield strength round wire with a working stress of 30,000 psi and yield strength of 70,000 psi (450 MPa)



Reinforcement 1983 to Present

- The next major advancement occurred in 1983, with the introduction of <u>quenched and self-</u> tempered deformed bars (QST).
- BHP's QST product was known as 'Tempcore'.
- Smorgon steel entered the market in 1983 with an equivalent microalloy product, 'Wellbend™'.
- The yield strength was 410 MPa known as Grade 410Y bar.
- When AS 3600 was first published in 1988, the strength was downgraded to 400 MPa.
- In 1995 the yield strength of <u>mesh</u> product was increased from 450 MPa to 500 MPa with the introduction of a <u>cold rolling process to produce ribbed bars from plain round wire</u>. Later, ductility parameters were added in AS/NZS 4671-2001.
- In 2001 the yield strength of <u>bars</u> was also increased to 500 MPa.









Reinforcement 1983 to Present

- Development of highly ductile <u>microalloy</u> reinforcement coincided with the 1983 'Tempcore' introduction, when the carbon equivalence limits were lowered significantly for weldability
- Microalloy high strength is achieved from small quantities of Vanadium (V) and Niobium (Nb) grain refining elements

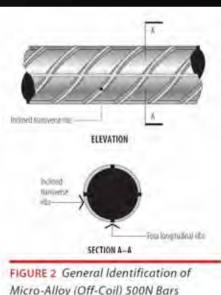




Quenched and self-tempered bar from 1983



Micro-alloy D500N bar, from 1983



Summary: Improvements in reinforcement bar properties


Bar Type	Introduction (year)	Yield Stress (MPa)	Probable Yield Stress (psi)	1908 Plain Round
Plain round	1895	200	30,000	1957 Square Twisted
Deformed	1920's	200	30,000	1963 CW.60, later 410C or CW.410
Square twisted	1957 to 1963	410	60,000	1958-1995 'Fabric' (from 'W' wire)
Intermediate grade deformed	1960 to 1968	275	40,000	1970 Hard Grade
Hard grade deformed	1960 to 1968	345	50,000	1983 QST/Microalloy Tempcore/Welbend™
Twisted deformed (CW.60)	1962 to 1983	410	60,000	1983 (MA) D500N Coils
Hot-rolled deformed (410Y)	1983	410	-	
Hot-rolled deformed (400Y)	1988	400	-	(from 'D500L' Bar)
Hot-rolled deformed (500N)	2000	500	-	D500N QST Bar Steel Reinforcement Institute of Australia



Use of Reinforcement Underpinned by Standards

Primary Design Standards

- 1934 CA 2 Code for Concrete in Buildings (revised in 1937, 1943, 1953, 1958, 1963 and 1973)
 - Allowed design based on permissible stresses
- 1963 revision allowed for ultimate strength design in Appendix A
- 1974 AS 1480 (amended 1975, 1976, 1978 and revised as 2nd Edtn 1982)
- 1988 AS 3600 (revised in 1996, 2000, 2009 and 2018)
- Secondary Material Standards
- 1920 Australian Standard Specification for Structural Steel
- AS No. A.1 released 1928 (revised 1931 and 1940)
- 1958 A.S. No. A.81, A.82, A.83, A.84 and A.92 (with A.92 revised in 1965)
- 1965 A.S. No. A.97
- 1973 AS 1302, AS 1303 & AS 1304
- 2001 AS/NZS 4671 Steel reinforcing materials (2nd edtn 2019)



No. A. 1-1928

Australian Commonwealth ingineering Standards Association

AUSTRALIAN STANDARD SPECIFICATION

STRUCTURAL STEEL AND AUSTRALIAN STANDARD ROLLED STEEL

CTIONS FOR STRUCTURAL PURPOSES.


New Guide to Historical Reinforcement

Provides all mechanical and dimensional properties in Australia since 1895

- Guide addresses the most common question at SRIA being properties and interpretation of imperial sized reinforcing bars & fabric
- ➡ A major change in the industry occurred in 1970 with the beginning of metrication
- NOTE: * The Bar Designation Number refers to the bar diameter in multiples of eights of an inch ie No. 8 bar = 8 x 1/8 in. = 1 inch diameter.

Deformed Bar	Unit w	veight	Effective Dimensions					
Designation		8	Diame	eter (d)	Cross sectional area			
Number*	(lb/ft)	(kg/m)	(in)	(mm)	(in²)	(mm²)		
3	0.376	0.599	0.375	9.53	0.11	71		
4	0.668	0.994	0.500	12.70	0.20	129		
5	1.043	1.552	0.625	15.88	0.31	200		
6	1.502	2.235	0.750	19.05	0.44	284		
7	2.044	3.041	0.875	22.23	0.60	387		
8	2.670	3.973	1.000	25.40	0.79	510		
9	3.380	5.029	1.125	28.58	0.99	645		
10	4.172	6.108	1.250	31.75	1.23	794		
11	5.049	7.513	1.375	34.93	1.49	961		

Dimensional and properties of imperial deformed round steel bars (after Table II of A.S. No. A.92-1958 (1) and Table 1 of A.S. A.92-1965 (2))



New Guide to Historical Reinforcement

The Guide provides designations of all reinforcement types with period drawing examples

Symbol	Description	
#	Deformed bar (ie ribbed).	
#H	Hard grade deformed bar. The hash (#) was often not used, and H simply used.	#c7 at 12" #c7 at 71/2" #c7 at 12" #c7 at 12"
#S	Structural grade deformed bar. The hash (#) was often not used, and S simply used.	6
#C #CT #CW	Cold-twisted or cold worked, round deformed bars. The hash (#) symbol was typically not used.	
Ø R	Structural grade, plain round reinforcing bar. For example, reinforcement could be shown as 5/80 or 50 or sometimes as R5 depending on the designer and drafter.	#c4_at 12" # #C4_at 12"
ST इ	Square twisted bar.	at 12
F	Hard-drawn wire reinforcing fabric (currently known as mesh).	
W	Hard-drawn wire (today designated by L).	Example: A designation 6 - #C4 at 12" (or 6 - #4 CW
L	Ductility Class L bar.	@ 12") would mean six,
N	Ductility Class N bar.	number 4 size (or ½ inch)
E	Ductility Class E bar.	deformed CW.60 bars laid at 12 inch centres.

2019

Assessment of Historical Structures

- The Guide provides basic principles for assessment of historical reinforcement:
 - Determine year of construction.
 - Identify bar type for the period from visual inspection, existing drawing dates, symbols and designations.
 - Test mechanical and chemical properties if in any doubt exists.
 - A summary of suggested reinforcement yield strengths applicable during the various periods are provided.





Before 1895	International developments before first use of reinforced concrete in Australia.
1895 to 1920	Bars: If the proprietary system cannot be established, use 200 MPa unless samples tested.
	Fabric: Assume 380 MPa.
1920 to 1957	Bars: Locally manufactured Hot-rolled plain steel bars or for proprietary systems that cannot be identified, assume 200 MPa unless samples tested.
	Fabric: Assume 380 MPa.
1957 to 1963	Bars: Square Twisted, 410 MPa; Hot-rolled plain or deformed, use 200 MPa unless samples tested.
	Fabric: Pre 1958, assume 380 MPa and Post 1958, assume 450 MPa.
1963 to 1983	Bars: Square Twisted or CW.60, 410 MPa; Hot-rolled plain or deformed, Pre 1965, use 200 MPa and Post 1965, use 230 MPa unless samples tested.
	Fabric: Assume 450 MPa.
1983 to 2001	Bars: Hot-rolled plain round or deformed bars Pre 1988, use 230 MPa and Post 1988, use 250 MPa. If deformed high-strength bars are identifiable by the rib pattern, use 410 MPa (1983 to 1988) then 400 MPa (1988 to 2001).
	Fabric: Pre 1995, assume 450 MPa and Post 1995, assume 500 MPa.
2001 to 2019	Bars: Hot-rolled plain round or deformed bars, use 250 MPa. If deformed high- strength bars are identifiable by the rib pattern, use either 400 MPa or 500 MPa.
	Note: At the beginning of the period as AS 3600 included both Grade 400 and 500 bars, it is essential to determine which Grade of bar was used from the design drawings.
	Mesh: Assume 500 MPa.

Unidentifiable reinforcement: If the building or structure was constructed during a period when several different types of bar reinforcement were available in the market or the material is unknown, testing of several different samples of the reinforcement is recommended. Alternatively, assume a yield strength of 200 MPa prior to 1965; 230 MPa from 1965 to 1988; and 250 MPa after 1988.

Capacity of Historical Projects

- Use caution when using modern design techniques on historical projects
- Capacity may be governed by anchorage detailing

Spring 2003 Image:

room floor Victoria State

system

Library – Kahn & Truscon

- Use design methods appropriate to the system and period
- A Designer Checklist and sample of imperial vs metric calculations are also provided.



This Guide will never go out of date!

Visit the SRIA Display Table to view the Author proof copy at offset printing.

You can register for the 2 Volume, Hardcover: Guide to Historic Reinforcement in Australia.



2019

Conclusions

The new Guide to Historic Steel Reinforcement in Australia will:

- Emphasise the importance of maintaining our past technical history.
- Demonstrate the printed technical information is becoming more difficult to source.
- Show the importance of bringing this knowledge into a single document and capturing it for the benefit of assessing and preserving historical buildings and structures.
- Provide all historic steel reinforcement properties in one Guide for the assessment.
- Provide a roadmap of reinforced concrete materials and design over the past 124 years in Australia.



Acknowledgements

- Eric Lume: MIE Aust, National Engineer, Steel Reinforcement Institute of Australia (SRIA)
- John Woodside: BEng, MEng Sci, FIEAust, F.A.S.C.E, F.I.C.E, F.I Struc.E, NPER, Principal, J Woodside Consulting Pty Ltd, Adelaide







Steel Reinforcement Institute of Australia

Thank You

